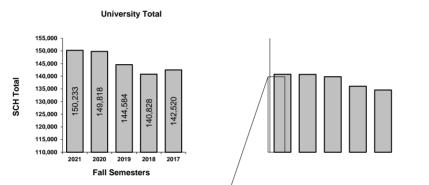
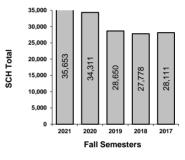


Semester Credit Hours by School/College					
School/College	2021	2020	2019	2018	2017
	SCH Total				
Meadows (Fine Arts)	15,986	16,290	15,388	15,112	15,053
Cox (Business)	35,653	34,311	28,650	27,778	28,111
Dedman (Arts and Science)	57,091	57,068	56,566	54,481	53,662
Lyle (Engineering)	13,541	14,171	14,983	15,753	17,260
International Center	36	0	912	528	696
Law	11,130	10,813	10,862	10,820	11,189
Guildhall	1,008	1,021	989	891	1,135
Simmons (Education)	12,808	12,581	12,652	11,986	11,911
Perkins (Theology)	1,792	2,207	2,034	1,750	1,661
Research & Graduate Studies	1,077	1,111	1,455	1,729	1,842
Provost	111	245	93		
University Total	150,233	149,818	144,584	140,828	142,520

Source: Registrar Report "Credit Hours Produced by School and Level of Instruction"



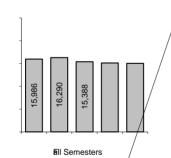




. . . . .

NOTE: The absolute scale is different on the first three charts but the scale range is the same as all the others







20,000

15,000

10,000

5,000

0 -

792 2,207

2021 2020 2019 2018 2017

Fall Semesters

SCH Total

